

Harmony XB5, Pilot light, plastic, green, Ø22, plain lens with integral LED, 24 V AC/DC

XB5AVB3

| Range of product | Harmony XB5 |
|---------------------------------|------------------------|
| Product or component type | Pilot light |
| Device short name | XB5 |
| Bezel material | Dark grey plastic |
| Fixing collar material | Plastic |
| Head type | Standard |
| Mounting diameter | 22 mm |
| Sale per indivisible quantity | 1 |
| Shape of signaling unit head | Round |
| Cap/Operator or lens colour | Green |
| Operator additional information | With plain lens |
| Light source | Protected LED |
| Bulb base | Integral LED |
| Light source colour | Green |
| [Us] rated supply voltage | 24 V AC/DC at 50/60 Hz |
| Device presentation | Complete product |

Complementary

| 42 mm | | | | |
|---|--|--|--|--|
| 30 mm | | | | |
| 54 mm | | | | |
| (X1-X2)PL | | | | |
| 0.038 kg | | | | |
| 7000000 Pa at 55 °C, distance : 0.1 m | | | | |
| Screw clamp terminals, <= 2 x 1.5 mm² with cable end conforming to EN/IEC 60947-1 Screw clamp terminals, 1 x 0.222 x 2.5 mm² without cable end conforming to EN/IEC 60947-1 | | | | |
| 250 V (pollution degree 3) conforming to EN 60947-1 | | | | |
| 4 kV conforming to EN 60947-1 | | | | |
| | | | | |

| Signalling type | Steady | | | | |
|---------------------------------------|---|--|--|--|--|
| GCR BRIDGE | XB5AVCUST03 | | | | |
| Compatibility code | XB5 | | | | |
| Supply voltage limits | 19.230 V DC 21.626.4 V AC | | | | |
| Current consumption | 18 mA | | | | |
| Service life | 100000 h at rated voltage and 25 °C | | | | |
| Surge withstand | 1 kV conforming to IEC 61000-4-5 | | | | |
| Environment | | | | | |
| Protective treatment | тн | | | | |
| Ambient air temperature for storage | -4070 °C | | | | |
| Ambient air temperature for operation | -4070 °C | | | | |
| Overvoltage category | Class II conforming to IEC 60536 | | | | |
| IP degree of protection | IP66 conforming to IEC 60529 IP67 conforming to IEC 60529 IP69 conforming to IEC 60529 IP69K conforming to ISO 20653 | | | | |
| NEMA degree of protection | NEMA 13 NEMA 4X | | | | |
| IK degree of protection | IK05 conforming to IEC 50102 | | | | |
| Product certifications | CSA UL listed | | | | |
| Vibration resistance | 5 gn (f= 12500 Hz) conforming to IEC 60068-2-6 | | | | |
| Shock resistance | 50 gn (duration = 18 ms) for half sine wave acceleration conforming to IEC 60068-2-27 30 gn (duration = 11 ms) for half sine wave acceleration conforming to IEC 60068-2-27 | | | | |
| Resistance to fast transients | 2 kV conforming to IEC 61000-4-4 | | | | |
| Resistance to electromagnetic fields | 10 V/m conforming to IEC 61000-4-3 | | | | |
| Electromagnetic compatibility | Electrostatic discharge - test level: 6 kV (on contact (on metal parts)) conforming to IEC 61000-4- Electrostatic discharge - test level: 8 kV (in free air (in insulating parts)) conforming to IEC 61000-4-2 Electromagnetic emission class B conforming to IEC 55011 | | | | |
| Resistance to electrostatic discharge | 6 kV on contact (on metal parts) conforming to IEC 61000-4-2 8 kV in free air (in insulating parts) conforming to IEC 61000-4-2 | | | | |
| Electromagnetic emission | Class B conforming to IEC 55011 | | | | |
| De altina III 3 | | | | | |
| Packing Units | DCE. | | | | |
| Unit Type of Package 1 | PCE 4 | | | | |
| Number of Units in Package 1 | 1 25.26 a | | | | |
| Package 1 Weight | 35.26 g | | | | |
| Package 1 Height | 3.5 cm | | | | |
| Package 1 width | 5.5 cm | | | | |
| Package 1 Length | 8.5 cm | | | | |

| Unit Type of Package 1 | PCE |
|------------------------------|----------|
| Number of Units in Package 1 | 1 |
| Package 1 Weight | 35.26 g |
| Package 1 Height | 3.5 cm |
| Package 1 width | 5.5 cm |
| Package 1 Length | 8.5 cm |
| Unit Type of Package 2 | P06 |
| Number of Units in Package 2 | 1200 |
| Package 2 Weight | 53.44 kg |
| Package 2 Height | 75 cm |
| Package 2 width | 80 cm |
| | |

| Package 2 Length | 60 cm | | | | |
|------------------------------|--|--|--|--|--|
| Unit Type of Package 3 | S03 | | | | |
| Number of Units in Package 3 | 150 | | | | |
| Package 3 Weight | 5.68 kg | | | | |
| Package 3 Height | 30 cm | | | | |
| Package 3 width | 30 cm | | | | |
| Package 3 Length | 40 cm | | | | |
| Offer Sustainability | | | | | |
| Sustainable offer status | Green Premium product | | | | |
| REACh Regulation | REACh Declaration | | | | |
| REACh free of SVHC | Yes | | | | |
| EU RoHS Directive | Pro-active compliance (Product out of EU RoHS legal scope) EU RoHS Declaration | | | | |
| Mercury free | Yes | | | | |
| RoHS exemption information | Yes | | | | |
| China RoHS Regulation | China RoHS declaration | | | | |
| Environmental Disclosure | Product Environmental Profile | | | | |
| Circularity Profile | End of Life Information | | | | |
| WEEE | The product must be disposed on European Union markets following specific waste collection and never end up in rubbish bins | | | | |
| California proposition 65 | WARNING: This product can expose you to chemicals including: Lead and lead compounds, is known to the State of California to cause cancer and birth defects or other reproductive harmore information go to www.P65Warnings.ca.gov | | | | |

Contractual warranty

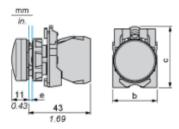
| Warranty | 18 months | |
|----------|-----------|--|
|----------|-----------|--|

Product data sheet

XB5AVB3

Dimensions Drawings

Dimensions

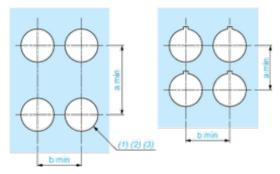


e: clamping thickness: 1 to 6 mm / 0.04 to 0.24 in.

b: 30 mm / 1.18 in. **c:** 41.5 mm / 1.63 in. Mounting and Clearance

Panel Cut-out for Pushbuttons, Switches and Pilot Lights (Finished Holes, Ready for Installation)

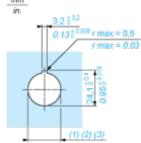
Connection by Screw Clamp Terminals or Plug-in Connectors or on Printed Circuit Board



- (1) Diameter on finished panel or support
- (2) For selector switches and Emergency stop buttons, use of an anti-rotation plate type ZB5AZ902 is recommended.
- **(3)** Ø22.5 mm recommended (Ø22.3 $_{0}^{+0.4}$) / Ø0.89 in. recommended (Ø0.88 in. $_{0}^{+0.016}$)

| Connections | a in mm | a in in. | b in mm | b in in. |
|---|---------|----------|---------|----------|
| By screw clamp terminals or plug-in connector | 40 | 1.57 | 30 | 1.18 |
| By Faston connectors | 45 | 1.77 | 32 | 1.26 |
| On printed circuit board | 30 | 1.18 | 30 | 1.18 |

Detail of Lug Recess



- (1) Diameter on finished panel or support
- (2) For selector switches and Emergency stop buttons, use of an anti-rotation plate type ZB5AZ902 is recommended.
- (3) Ø22.5 mm recommended (Ø22.3 $_0^{+0.4}$) / Ø0.89 in. recommended (Ø0.88 in. $_0^{+0.016}$)