

Harmony XB5, Pilot light, plastic, blue, Ø22, plain lens with integral LED, 24 V AC/DC

XB5AVB6

viain	۱
-------	---

Range of product	Harmony XB5
Product or component type	Pilot light
Device short name	XB5
Bezel material	Dark grey plastic
Fixing collar material	Plastic
Head type	Standard
Mounting diameter	22 mm
Sale per indivisible quantity	1
Shape of signaling unit head	Round
Cap/Operator or lens colour	Blue
Operator additional information	With plain lens
Light source	Protected LED
Bulb base	Integral LED
Light source colour	Blue
[Us] rated supply voltage	24 V AC/DC at 50/60 Hz
Device presentation	Complete product

Complementary

Height	42 mm			
Width	30 mm			
Depth	54 mm			
Terminals description ISO n°1	(X1-X2)PL			
Net weight	0.038 kg			
Resistance to high pressure washer	7000000 Pa at 55 °C, distance : 0.1 m			
Connections - terminals	Screw clamp terminals, <= 2 x 1.5 mm² with cable end conforming to EN/IEC 60947-1 Screw clamp terminals, 1 x 0.222 x 2.5 mm² without cable end conforming to EN/IEC 60947-1			
[Ui] rated insulation voltage	250 V (pollution degree 3) conforming to EN 60947-1			
[Uimp] rated impulse withstand voltage	4 kV conforming to EN 60947-1			

Signalling type	Steady				
GCR BRIDGE	XB5AVCUST03				
Compatibility code	XB5				
Supply voltage limits	19.230 V DC				
	21.626.4 V AC				
Current consumption	18 mA				
Service life	100000 h at rated voltage and 25 °C				
Surge withstand	1 kV conforming to IEC 61000-4-5				
Environment					
Protective treatment	тн				
Ambient air temperature for storage	-4070 °C				
Ambient air temperature for operation	-4070 °C				
Overvoltage category	Class II conforming to IEC 60536				
IP degree of protection	IP66 conforming to IEC 60529 IP67 conforming to IEC 60529 IP69 conforming to IEC 60529 IP69K conforming to ISO 20653				
NEMA degree of protection	NEMA 13 NEMA 4X				
IK degree of protection	IK05 conforming to IEC 50102				
Product certifications	CSA UL listed				
Vibration resistance	5 gn (f= 12500 Hz) conforming to IEC 60068-2-6				
Shock resistance	50 gn (duration = 18 ms) for half sine wave acceleration conforming to IEC 60068-2-27 30 gn (duration = 11 ms) for half sine wave acceleration conforming to IEC 60068-2-27				
Resistance to fast transients	2 kV conforming to IEC 61000-4-4				
Resistance to electromagnetic fields	10 V/m conforming to IEC 61000-4-3				
Electromagnetic compatibility	Electrostatic discharge - test level: 6 kV (on contact (on metal parts)) conforming to IEC 61000-4-2 Electrostatic discharge - test level: 8 kV (in free air (in insulating parts)) conforming to IEC 61000-4-2 Electromagnetic emission class B conforming to IEC 55011				
Resistance to electrostatic discharge	6 kV on contact (on metal parts) conforming to IEC 61000-4-2 8 kV in free air (in insulating parts) conforming to IEC 61000-4-2				
Electromagnetic emission	Class B conforming to IEC 55011				
Packing Units					
Unit Type of Package 1	PCE				
Number of Units in Package 1	1				
Package 1 Weight	34.8 g				
Package 1 Height	8.8 cm				
Package 1 width	3.4 cm				
Package 1 Length	5.4 cm				
Unit Type of Package 2	P06				
Number of Units in Package 2	1200				

56.204 kg

77 cm

60 cm

Package 2 Weight

Package 2 Height

Package 2 width

Package 2 Length	80 cm			
Unit Type of Package 3	S03			
Number of Units in Package 3	150			
Package 3 Weight	5.8 kg			
Package 3 Height	30 cm			
Package 3 width	30 cm			
Package 3 Length	40 cm			
Offer Sustainability				
Sustainable offer status	Green Premium product			
REACh Regulation	REACh Declaration			
REACh free of SVHC	Yes			
EU RoHS Directive	Pro-active compliance (Product out of EU RoHS legal scope) EU RoHS Declaration			
Mercury free	Yes			
RoHS exemption information	Yes			
China RoHS Regulation	China RoHS declaration			
Environmental Disclosure	Product Environmental Profile			
Circularity Profile	End of Life Information			
WEEE	The product must be disposed on European Union markets following specific waste collection and never end up in rubbish bins			
California proposition 65	WARNING: This product can expose you to chemicals including: Lead and lead compounds is known to the State of California to cause cancer and birth defects or other reproductive has more information go to www.P65Warnings.ca.gov			

Contractual warranty

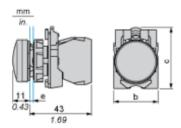
Warranty	18 months	
----------	-----------	--

Product data sheet

XB5AVB6

Dimensions Drawings

Dimensions

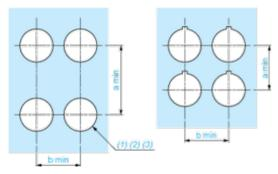


e: clamping thickness: 1 to 6 mm / 0.04 to 0.24 in.

b: 30 mm / 1.18 in. **c:** 41.5 mm / 1.63 in. Mounting and Clearance

Panel Cut-out for Pushbuttons, Switches and Pilot Lights (Finished Holes, Ready for Installation)

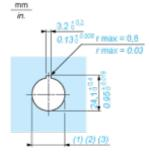
Connection by Screw Clamp Terminals or Plug-in Connectors or on Printed Circuit Board



- (1) Diameter on finished panel or support
- (2) For selector switches and Emergency stop buttons, use of an anti-rotation plate type ZB5AZ902 is recommended.
- **(3)** Ø22.5 mm recommended (Ø22.3 $_{0}^{+0.4}$) / Ø0.89 in. recommended (Ø0.88 in. $_{0}^{+0.016}$)

Connections	a in mm	a in in.	b in mm	b in in.
By screw clamp terminals or plug-in connector	40	1.57	30	1.18
By Faston connectors	45	1.77	32	1.26
On printed circuit board	30	1.18	30	1.18

Detail of Lug Recess



- (1) Diameter on finished panel or support
- (2) For selector switches and Emergency stop buttons, use of an anti-rotation plate type ZB5AZ902 is recommended.
- (3) Ø22.5 mm recommended (Ø22.3 $_0^{+0.4}$) / Ø0.89 in. recommended (Ø0.88 in. $_0^{+0.016}$)