Product data sheet Characteristics

ABL8WPS24200 Regulated Switch Power Supply, 3-phase, 380..500V AC, 24V, 20 A





Main

		c c
Main		
Range of product	Modicon Power Supply	
Product or component type	Power supply	1 1 1 1 1 1 1 1 1 1 1 1 1 1
Power supply type	Regulated switch mode	
Nominal input voltage	380500 V AC three phase, terminal(s): L1, L2, L3	
Input voltage limits	320550 V AC	
Rated power in W	480 W	
Output voltage	24 V DC	
Power supply output current	20 A	
Permissible temporary current boost	1.5 x ln (for 4 s)	
Anti-harmonic filter	Low frequency harmonic currents	
Complementary		
Inrush current	25 A	

Complementary

Completitionally		
Inrush current	25 A	
Power factor	0.65 at 24 V DC	
Efficiency	92 %	
Output voltage adjustment	2428.8 V adjustable	
Power dissipation in W	38.4 W	
Provided equipment	Power factor correction filter conforming to IEC 61000-3-2	
Output protection type	Against overload, protection technology: manual or automatic reset Against overvoltage, protection technology: 3032 V, manual reset Against short-circuits, protection technology: manual or automatic reset Against undervoltage, protection technology: tripping if U < 21.6 V Thermal, protection technology: automatic reset	
Connections - terminals	Removable screw terminal block: 2 x 2.5 mm ² , for diagnostic relay Screw type terminals: 3 x 0.53 x 4 mm ² , (AWG 22AWG 12) for input connection Screw type terminals: 1 x 0.51 x 4 mm ² , (AWG 22AWG 12) for input ground connection Screw type terminals: 4 x 0.54 x 10 mm ² , (AWG 22AWG 8) for output connection	
Status LED	1 LED (green and red)output voltage 1 LED (green, red and orange)output current	



Depth	160 mm
Height	143 mm
Width	96 mm
Net weight	1.6 kg
Output coupling	Series Parallel
Marking	CE
Mounting support	35 x 7.5 mm symmetrical DIN rail 35 x 15 mm symmetrical DIN rail
Operating position	Vertical

Environment

Standards	CSA C22.2 No 60950-1
	UL 508
Product certifications	CCSAus
	EAC
	UL
	RCM
Environmental characteristic	EMC conforming to EN 61000-6-1
	EMC conforming to EN 61000-6-3
	EMC conforming to EN 55024
	EMC conforming to EN/IEC 61000-6-4
	EMC conforming to EN/IEC 61204-3
	Safety conforming to EN 61204-4
	Safety conforming to EN/IEC 60950-1
	Safety conforming to SELV
Operating altitude	2000 m
IP degree of protection	IP20 conforming to EN/IEC 60529
Ambient air temperature for operation	5060 °C (with derating factor)
	-2550 °C (without)
Ambient air temperature for storage	-4070 °C
Relative humidity	090 % during operation
-	095 % in storage
Dielectric strength	3500 V between input and ground
-	4000 V between input and output
	500 V between output and ground

Packing Units

Package 1 Weight	2.160 kg	
Package 1 Height	1.300 dm	
Package 1 width	1.600 dm	
Package 1 Length	1.880 dm	

Offer Sustainability

Sustainable offer status	Green Premium product	
REACh Regulation	REACh Declaration	
EU RoHS Directive	Pro-active compliance (Product out of EU RoHS legal scope) EU RoHS Declaration	
Mercury free	Yes	
RoHS exemption information	Yes	
China RoHS Regulation	China RoHS declaration	
Environmental Disclosure	Product Environmental Profile	
Circularity Profile	End of Life Information	
PVC free	Yes	

Contractual warranty

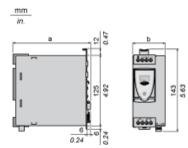
Warranty

18 months



Regulated Switch Mode Power Supplies

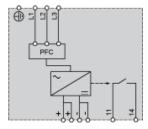
Dimensions



ABL 8	a in mm	a in in.	b in mm	b in in.
RPS24030	125	4.92	45	1.77
RPS24050	125	4.92	56	2.20
RPS24100	145	5.71	86	3.39
RPM24200	145	5.71	146	5.75
WPS24200	160	6.30	96	3.78
WPS24400	160	6.30	166	6.54

Regulated Switch Mode Power Supply

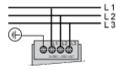
Internal Wiring Diagram



Regulated Switch Mode Power Supply

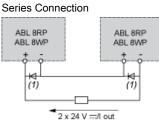
Line Supply Wiring Diagram

Three-phase (L1-L2-L3) 3 x 380 to 500 V



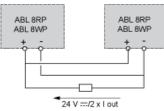
Regulated Switch Mode Power Supplies

Series or Parallel Connection



(1) Two Shottky diodes Imin = power supply In and Vmin = 50 V

Parallel Connection



Family	Series	Parallel
ABL 8RPS/8RPM/8WPS	2 products max. (1)	2 products max.

NOTE: Series or parallel connection is only recommended for products with identical references.

For better availability, the power supplies can also be connected in parallel using the ABL8RED24400 Redundancy module.

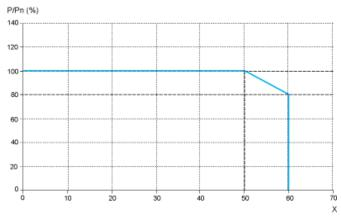
Regulated Switch Mode Power Supplies

Derating

The ambient temperature is a determining factor that limits the power an electronic power supply can deliver continuously. If the temperature around the electronic components is too high, their life will be significantly reduced.

The nominal ambient temperature for the Universal range of Phaseo power supplies is 50°C. Above this temperature, derating is necessary up to a maximum temperature of 60°C.

The graph below shows the power (in relation to the nominal power) that the power supply can deliver continuously, depending on the ambient temperature.



X Maximum operating temperature (°C)

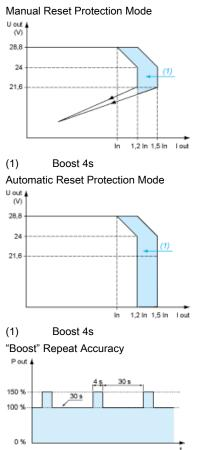
ABL 8RPM, ABL 8RPS, ABL 8WPS mounted vertically

Derating should be considered in extreme operating conditions:

- Intensive operation (output current permanently close to the nominal current, combined with a high ambient temperature)
- · Output voltage set above 24 Vdc (to compensate for line voltage drops, for example)
- · Parallel connection to increase the total power

Regulated Switch Mode Power Supply

Load Limit



This type of operation is described in detail in the user manual, which can be downloaded from the website.